

** Fabric Requirements ***

Quilt Top Requirements:

The Bloom*Topia Quilt features Summer Sweet by Sherri & Chelsi for Moda Fabrics.

Yardage		Desc	cription		SKU	J			
6 yards	Background			9900-200					
Twenty Fat Quarters:		Blocks							
37580-12	37580-16	37580-17	37580-19	37581-13	37581-15	37582-18	37582-19	37582-22	37583-16
	****	****							
37583-17	37584-22	37584-23	37585-14	37585-16 *Used Twi	37585-22 ce	37586-15	37586-18	37586-20	
¾ yard	Binding			37585-16					

Pieced Backing Requirements:

Yardage	Description	SKU				
11⁄4 yards	Background	9900-200				
Two Fat Quarters	Number Two Prints	37582-19 37584-22 ********				
Two Fat Eighths	Number Zero Prints	37583-17 37585-14				
5 ¼ yards	Backing	37583-19				

Notions:

- One roll Triangles on a Roll 3" finished Half Square Triangle Paper #H300
- Half Rectangle Trimmer by Fat Quarter Shop (paper template provided)
- Starburst 30 Degree Triangle Ruler by Creative Grids #CGRISE30 (paper template provided)

Suggested Triangles on a Roll:

- One roll Triangles on a Roll 1 ¼" finished Half Square Triangle Paper #H125
- One roll Triangles on a Roll 1 ½" finished Half Square Triangle Paper #H150
- One roll Triangles on a Roll 6" finished Half Square Triangle Paper #H600

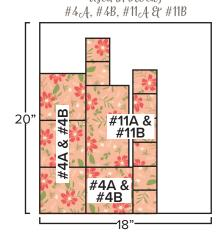




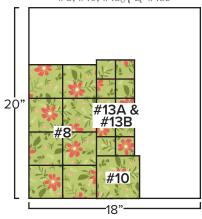


Fat Quarter Cutting Diagrams:

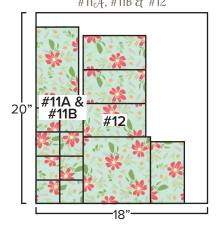
37580-12 # # Used in Blocks



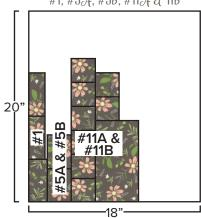
37580-16 # # Used in Blocks #8, #10, #13_cA & #13B



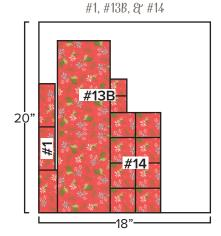
37580-17 # # Used in Blocks #11_cA, #11B & #12



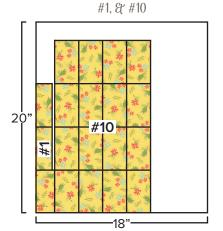
37580-19 # # Used in Blocks #1, #5A, #5B, #11A & 11B



37581-13 # # Used in Blocks



37581-15 # # Used in Blocks

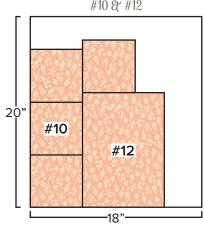




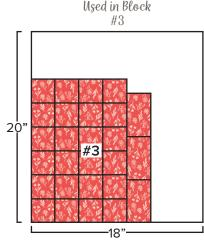
444444444444444444444444444444444

Fat Quarter Cutting Diagrams Continued:

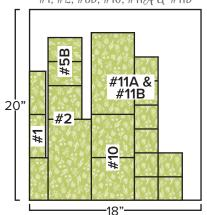
37582-18 # # Used in Blocks #10 & #12



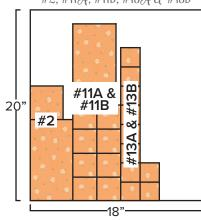
37582 -19 **# #** Used in Block



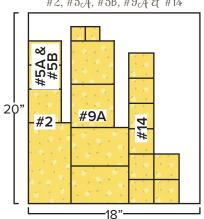
* **3**7582-22 ***** * Used in Blocks #1, #2, #5B, #10, #11cA & #11B



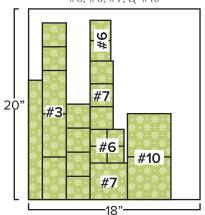
* **\$** 37583-16 **\$** * Used in Blocks #2, #11A, #11B, #13A & #13B



* **\$** 37583-17 **\$** * Used in Blocks #2, #5A, #5B, #9A & #14



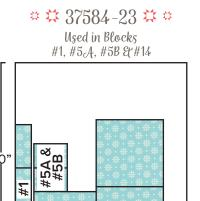
* **3**7584-22 ***** * Used in Blocks #3, #6, #7, & #10





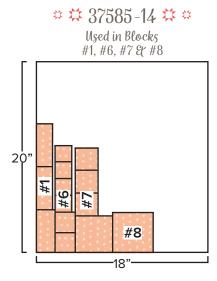
44444444444444444444444444444


Fat Quarter Cutting Diagrams Continued:




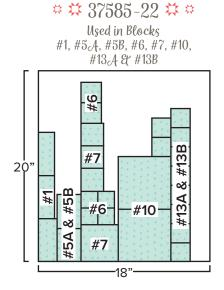
#14

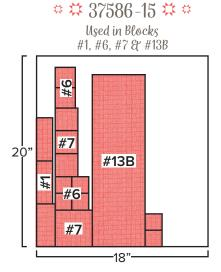
-18"







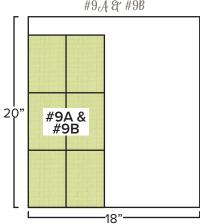




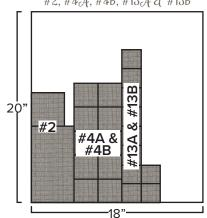


Fat Quarter Cutting Diagrams Continued:





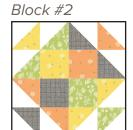




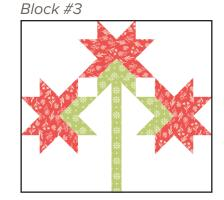
Pattern Release Schedule:

Release One \sim February 1st, 2020

Block #1



Release Two \sim February 15th, 2020





Pattern Release Schedule Continued:

Release Three \sim March 1st, 2020

Block #4A



Block #5A



Block #4B



Block #5B



Release Four \sim March 15th, 2020

Block #6



Block #7



Block #7

44444444444444444444444444

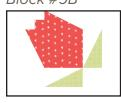


Release Five \sim April 1st, 2020


Block #8



Block #9B




Block #9A



Release Six \sim April 15th, 2020

Block #10





Pattern Release Schedule Continued:

Release Seven \sim May 1st, 2020

Block #11A



Block #11B



Release Eight \sim May 15^{th} , 2020

Block #12



Release Nine \sim June 1^{st} , 2020

Block #13A




Block #13B



Release Ten \sim June 15th, 2020

Block #14



Release Eleven \sim July $1^{\rm st}$, 2020

Finishing



Release Twelve \sim July 15^{th} , 2020

