Wishes Quilt Along Block Ten - Idaho Beauty

						ATE WITH US &	
	Fabrics A, B, C & D 5538-16		Fabrics E & F 5538-13	Fabrics G & 5537-14		& H Fabrics I & . 5530-22	ļ
Cutting:							
А	4	4" squares		F	8	2 ¼″ squares	
В	4	2 ¼″ x	G	2	4" squares		
С	8	2 ¼″ x	Н	12	2 ¼″ squares		
D	4	2 ¼″ s	Ι	2	4" squares		
E	1	4″ squ	lare	J	12	2 ¼″ squares	

Use 1/4" seams and press as arrows indicate throughout.

Draw a diagonal line on the wrong side of the Fabric H squares, Fabric J squares and Fabric F squares.

With right sides facing, layer a Fabric H square on one corner of a Fabric A square.

Stitch on the drawn line and trim ¼" away from the seam. Make four.



e four.

Repeat on the remaining corners of the Fabric A square using Fabric J and Fabric F squares as shown.

Square Unit should measure 4" x 4".

Pay close attention to fabric placement.

Make four total.





With right sides facing, layer a Fabric H square on the left end of a Fabric C rectangle.

Stitch on the drawn line and trim 1/4" away from the seam.



Make four.

Repeat on the right end of the Fabric C rectangle. Fabric H/C/H Unit should measure $2 \frac{1}{4} x 4$ ". Make four.





Repeat using Fabric J squares and Fabric C rectangles. Fabric J/C/J Unit should measure 2 ¼" x 4". Make four.







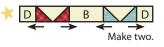
Make four.

1 of 1

Copyright 2014 Fat Quarter Shop, LLC. All rights reserved. Duplication of any kind is prohibited.

Assemble two Fabric D squares, one Fabric H/C/H Unit, one Fabric B rectangle and one Fabric J/C/J Unit as shown. Idaho Beauty One Unit should measure $2 \frac{1}{4}$ x $14 \frac{1}{2}$.

Make two.



Assemble one Fabric H/C/H Unit, one Fabric G square, one Square One Unit, one Fabric I square and one Fabric J/C/J Unit as shown.

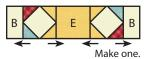
Idaho Beauty Two Unit should measure 4" x 14 1/2".

Make two.



Assemble two Fabric B rectangles, two Square Two Units and one Fabric E square as shown.

Idaho Beauty Three Unit should measure $4'' \times 14 \frac{1}{2}''$. Make one.

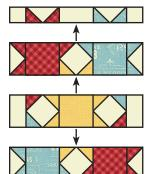


Assemble Block Ten as shown.

Block Ten should measure 14 ¹/₂" x 14 ¹/₂".

Make one.

*





Make one.

MAKE WISH. Central & South Texas

You can help by donating to Make-A-Wish through the Wishes Quilt Along donation page.

Pat Quarter Shop

1-866-826-2069 www.FatQuarterShop.com www.YouTube.com/FatQuarterShop